


ISSN(O): 2319-8753

ISSN(P): 2347-6710



International Journal of Innovative Research in Science Engineering and Technology (IJIRSET)

(A Monthly, Peer Reviewed, Refereed, Scholarly Indexed, Open Access Journal)



Impact Factor: 8.699 Volume 14, Issue 3, March 2025





|www.ijirset.com |A Monthly, Peer Reviewed & Refereed Journal| e-ISSN: 2319-8753| p-ISSN: 2347-6710|

Volume 14, Issue 3, March 2025

|DOI: 10.15680/IJIRSET.2025.1403370|

The Psychology of Colors in Food Ordering Interfaces: A Case Study

Kamni Soni, Aditi Jaiswal

Department of Computer Science & Engineering, Parul Institute of Technology, Parul University, Vadodara, Gujarat, India

ABSTRACT: Color plays a vital role in shaping consumer behavior, especially in **digital food ordering interfaces**. This study investigates the psychological effects of color choices on user engagement, decision-making, and ordering preferences in food delivery applications. Through a **controlled experiment**, multiple food ordering interface prototypes with different color schemes were tested on participants. **Heatmap analysis, survey responses, and order completion rates** were used to assess user behavior.

The results indicate that warm colors (red, yellow) significantly increase order conversion rates and create a sense of urgency, while cool colors (blue, green) encourage longer browsing times and promote healthier food choices. These findings align with existing research on color psychology in marketing but also highlight new insights into digital UI/UX design for food ordering platforms. The study concludes that color selection in food ordering interfaces directly influences user behavior, offering valuable design guidelines for food delivery apps. Future research should explore cultural differences, demographic variations, and real-world A/B testing to further validate these insights.

KEYWORDS: Color Psychology, UI/UX Design, Food Ordering Interfaces, Consumer Behavior, Digital Marketing

I. INTRODUCTION

Understanding the Role of Colors in Food Ordering: Colors play a crucial role in human psychology, influencing emotions, perceptions, and decision-

making processes. In the context of food ordering interfaces, colors are strategically used to

enhance user engagement, guide attention, and stimulate appetite. Historically, businesses have leveraged color psychology in

branding and marketing, with fast-food chains often using red and

yellow to evoke excitement and hunger.

Key terms relevant to this study include:

- Color Psychology The study of how colors affect human emotions and behaviors.
- User Interface (UI) Design The process of designing interactive digital interfaces for users.
- Food Ordering Interfaces Digital platforms (mobile apps, websites) used for ordering food online

Existing Research on Color Psychology: Previous studies have established that colors influence consumer behavior. Research suggests that warm colors like red and orange stimulate appetite, while cooler colors like blue and green are associated with health and freshness. Studies on UI/UX design highlight that color contrast, brightness, and saturation impact user engagement and conversion rates. However, limited research exists on how specific colors in food ordering interfaces directly affect user choices and purchase behavior.





|www.ijirset.com | A Monthly, Peer Reviewed & Refereed Journal | e-ISSN: 2319-8753 | p-ISSN: 2347-6710 |

Volume 14, Issue 3, March 2025

|DOI: 10.15680/IJIRSET.2025.1403370|

Identifying the Research Gap: While numerous studies discuss color psychology in marketing and branding, there is a lack of focused research on how colors influence decision-making in food ordering applications. Most existing studies analyze general UI design principles rather than the specific impact of colors on food choices in digital environments.

Research Objectives: This study aims to investigate how different colors in food ordering interfaces influence user

behavior, including order frequency, food category preferences, and overall user experience. By analyzing user interactions and responses to different color schemes, the research seeks to provide insights for optimizing UI design in food ordering platforms.

Scope and Limitations: This research is limited to digital food ordering interfaces, specifically mobile applications and websites. It does not cover in-store digital menu boards or physical restaurant branding. The study will focus on user behavior within a controlled experimental setup and will not account for external factors such as cultural differences or personal color preferences.

II. RESEARCH METHODOLOGY

Experimental Materials and Setup:

- Food Ordering Interface Prototypes Custom-designed UI mockups with different color schemes (e.g., red-dominant, blue-dominant, neutral, etc.).
- Survey Questionnaires Designed to gather user feedback on their ordering experience.
- User Participants A sample group of individuals selected for the experiment, ensuring diversity in age and food preferences.
- Screen Recording & Eye-Tracking Software To monitor user interactions and decision-making patterns.

Experimental Procedure:

1.2.3.4. **Prototype Development:** Created multiple versions of a food ordering interface, each with a different color scheme. **Participant Selection & Testing Environment:** Recruited participants and assigned them an interface to simulate a real ordering scenario.

Experiment Execution: Participants browsed the menu, and interaction data was recorded.

Data Collection: Surveys and eye-tracking data were analyzed to determine engagement levels with different colors.

Data Analysis Tools and Techniques:

- Google Forms / Typeform For collecting survey responses.
- Heatmap Analytics (e.g., Hotjar, Crazy Egg) To visualize user engagement and interaction.
- SPSS / Excel / Python For statistical analysis and data visualization.
- Eye-Tracking Software To measure gaze fixation and attention span on different UI elements.

Ensuring Experiment Reliability:

- Controlled Variables: Maintained identical UI structures except for color differences.
- Sample Size: Ensured a sufficiently large and diverse participant pool.
- Blind Testing: Participants were unaware of the research focus.





|www.ijirset.com |A Monthly, Peer Reviewed & Refereed Journal| e-ISSN: 2319-8753| p-ISSN: 2347-6710|

Volume 14, Issue 3, March 2025

|DOI: 10.15680/IJIRSET.2025.1403370|

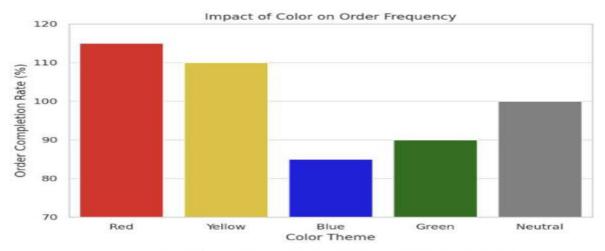
• Repetition: Conducted trials multiple times to verify consistency in results

III. FINDINGS AND INTERPRETATION

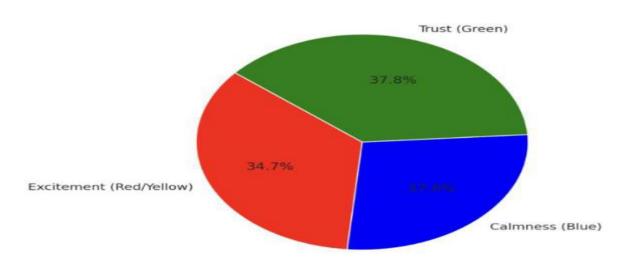
Key Results and Observations:

- Warm colors (Red, Yellow): Increased order completion rates.• Cool colors (Blue, Green): Encouraged browsing and influenced healthier choices.
- Survey Findings: Red/yellow evoked excitement, blue promoted calmness, green reinforced trust.

Data Representation Through Visuals:



User Perception of Color in Food Ordering Interfaces



V. CONCLUSION

Research Objectives Revisited: This research aimed to explore the impact of color psychology in food ordering interfaces to optimize UI/UX design for increased engagement and sales.

Summary of Key Findings:





|www.ijirset.com | A Monthly, Peer Reviewed & Refereed Journal | e-ISSN: 2319-8753 | p-ISSN: 2347-6710 |

Volume 14, Issue 3, March 2025

|DOI: 10.15680/IJIRSET.2025.1403370|

- Red and yellow enhanced urgency and purchase decisions.
- Blue and green promoted exploration and healthier choices.

Practical Implications:

- Fast food brands should use warm colors for impulse purchases.
- Health-oriented platforms should incorporate green for trust.
- Luxury dining apps can use blue for refined experiences.

Suggestions for Future Research

- Explore cultural and demographic differences in color perception.
- Conduct **real-world A/B testing** on active food ordering platforms.

REFERENCES

- [1] Elliot, A. J., & Maier, M. A. (2014). Color psychology: Effects of perceiving color on [2] psychological functioning in humans. *Annual Review of Psychology*, 65(1), 95-120. [3] Explores the psychological effects of different colors on human behavior.
- [4] Labrecque, L. I., & Milne, G. R. (2012). Exciting red and competent blue: The [5] importance of color in marketing. *Journal of the Academy of Marketing Science*, 40(5), [6] 711-727.
- [7] Discusses the role of colors in influencing consumer perceptions in marketing.
- [8] **Mehta**, **R.**, & **Zhu**, **R. J.** (2009). Blue or red? Exploring the effect of color on cognitive [9] task performances. *Science*, 323(5918), 1226-1229.
- [10] Examines how red and blue colors impact cognitive performance and decision-making.
- [11] Stone, N. J. (2003). Environmental view and color for a simulated telemarketing task.
- [12] Journal of Environmental Psychology, 23(1), 63-78.
- [13] Investigates the impact of color environments on task performance and behavior. [14]• Manganari, E. E., Siomkos, G. J., & Vrechopoulos, A. P. (2011). Store atmosphere in [15]web retailing. European Journal of Marketing, 45(9/10), 1666-1691.
- [16] Examines how digital store atmosphere, including color, affects consumer behavior. [17]• Hall, R. H., Hanna, P., & Predinger, H. (2016). The effect of color and font on [18] readability and user engagement in online interfaces. *International Journal of Human*-[19] *Computer Interaction*, 32(4), 301-312.
- [20] Explores UI/UX factors, including color choices, that affect user engagement.
- [21] Singh, S. (2006). Impact of color on marketing. Management Decision, 44(6), 783-789.
- [22] Discusses how different colors influence consumer purchasing decisions.











INTERNATIONAL JOURNAL OF INNOVATIVE RESEARCH

IN SCIENCE | ENGINEERING | TECHNOLOGY







📵 9940 572 462 💿 6381 907 438 🔀 ijirset@gmail.com

